



AustinMorganClosets.com













CLOSETS

WALL BEDS






OFFICES



CLOSETS

Transform your closet from a chaotic cluttered mess, to your own personal organized sanctuary. Our team works directly with you to discover your ideas and specific needs, then fashions them carefully into well crafted design solutions. From simple reach-in closets to elaborate custom walk-in designs, we have you covered.





CLOSETS











CLOSETS











360 ORGANIZER® BY LAZY LEE



Make organizing your shoes, clothing and accessories easy and convenient with the 360 Organizer® by Lazy Lee®. This innovative design uses a rotating mechanism to allow for 360 degrees of easy and quiet rotation, while dramatically increasing storage space. See our pantry section for additional examples of this product.







CLOSET ACCESSORIES








































PC|BC|ORB **TILT HAMPER**





CLOSET ACCESSORIES



DRAWER DIVIDER



DRAWER IRONING BOARD



FRAMELESS GLASS DOORS



CEDAR DRAWER LINER











DRAWER KEY LOCK





























3-LEVEL STEP STOOL

ENGAGE ACCESSORIES for closets

The Engage line of accessories is a sophisticated and refined addition to any closet system. Stylishly different with its combination of trendy metals that contrast elegantly with soft fabric components, Engage products offer a unique alternative in closet organization.

Engage accessories are available in three distinctive color combinations: **Brushed Chrome with Slate fabric**; **Oil Rubbed Bronze with Beach fabric**; or **Matte Gold with Beach fabric**. All pull-outs include undermount soft close slides, ensuring quiet and reliable operation. The heavy duty fabric drawers and hampers are fully lined for durability and long lasting use.

















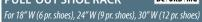
ENGAGE ACCESSORIES for closets











18" W (12 hangers), 24" W (18 hangers), & 30" W (24 hangers)

Available in slate or beach fabric – 15", 18", & 24" W



LIGHTING ACCESSORIES



LED STRIP LIGHTING Horizontal For Shelves & Above Hanging



LED STRIP LIGHTING Vertical









SYSTEM TYPES

SUSPENDED SYSTEM: FLOATS ABOVE THE FLOOR AND USES A VISIBLE PAINTABLE RAIL TO HANG THE ENTIRE SYSTEM FROM THE WALL.



MIXED SYSTEM: USES A COMBINATION OF FLOOR BASED AND SUSPENDED COMPONENTS FOR THE BEST OF BOTH WORLDS WITH A VISIBLE, PAINTABLE RAIL TO ATTACH CABINETRY TO WALL (for safety).



FLOOR BASED SYSTEM: RESTS ON THE FLOOR AND USES A VISIBLE, PAINTABLE RAIL TO ATTACH CABINETRY TO WALL *(for safety)*. IT CAN HAVE OPTIONAL BASE AND CROWN MOULDING ADDED.



Choose either a suspended system, floor-based system, or combination of suspended and floor based components depending on your needs and personal design preferences.




PANTRIES

A well organized pantry is a "must have" for the pampered chef, aspiring "foodie" or short-order cook with a growing family. As the kitchen is often the central meeting place in any house, proper organization is essential to prevent overcrowding and mess.

For the ultimate in pantry storage, try the NEW 360 Organizer® Pantry. Available for either corner or wall installation, it is shorter and narrower than the other 360 Organizer® models and fits very well into a small pantry closet or integrated into kitchen cabinetry. Like all 360 Organizers®, the unit spins smoothly and silently through manual rotation.







MUDROOMS & LAUNDRY ROOMS



People and families with busy lives need an easy storage solution for jackets, shoes, book bags, sports equipment, accessories and more.

A well organized mudroom allows you to keep everything in one place, where it is easily accessible and out of the way.

Laundry is a chore that everyone must do, yet rarely do we think about how to make this task easier or more enjoyable. Transform wasted space into a new laundry room or modify your existing space with a custom design to maximize laundry storage and functionality — even dirty clothes need a place to go.











FOLD-DOWN IRONING BOARD

MUDROOM, LAUNDRY ROOM & PANTRY ACCESSORIES







































SINGLE PULL-OUT WASTE BIN


WINE GLASS STORAGE

13"W x 1.75"H x 11.5"D









OFFICES



Whether it's a man cave in the basement, a guest room that does double duty, a small corner off the kitchen or an entire room dedicated to a home office, our team will make sure to design and build a comfortable and efficient office to fit your personality and specific needs. Once your personal space is completed, you can relax and let the productivity flow.

OTHER SPACES









WALL BEDS

Do you have limited space, but need both a guest bedroom that can accommodate family or friends during the holidays, plus a home office or living space for yourself the rest of the year? Both of these needs can be satisfied with a single room when a wall bed is designed into the solution. Whether you are looking to get the most out of a small square footage apartment or creating a flexible area in a house, a wall bed is a great way to make your space do double duty.









MEDIA CENTERS





OTHER SPACES

With all the electrical appliances, cords, and other clutter that go along with a media center these days, creating a clean and functional space can be a bit difficult. We step up to that challenge and provide custom media center designs that will allow for extra storage for everything from electrial appliances to DVD's and everything in between.



OFFICE, WALL BED & MEDIA CENTER ACCESSORIES

















FLIP-UP CABINET DOOR







BEDSIDE TABLE SHELF

180° HINGE

PULL-OUT PRINTER SHELF



GARAGES & WORKSHOPS

Garages get messy quickly with overflow from the rest of the house. Garage organization systems can not only clean up the area, but allow you much more storage space. Turn a "cave" into a place of comfort where everything has its place. Once we're done you might even find room for your car.







GARAGE ACCESSORIES



Lawn/Garden Kit Includes:

4 heavy duty garden tool hooks; 1 hose hook; 2 heavy duty utility hooks; 10 cover caps for large base plate hooks; 2 hand tool hooks; 2 cover caps for small base plate hooks; 1 large bin (wall tracks sold separately)

Sports Kit Includes:


2 heavy duty activity hooks;
1 heavy duty 16" utility hook;
2 heavy duty bike hooks;
10 cover caps for large base plate hooks;
2 large storage bins (wall tracks sold separately)






Work/Craft Bench Kit Includes:

3 plier hooks; 3 wrench hooks; 3 screwdriver hooks; 3 single hooks; 1 paper organizer; 2 hand tool hooks; 17 cover caps for small base plate hooks; 2 small bins; 2 medium bins; 2 large bins (wall tracks sold separately)



WALL TRACK 97" or 48" Strips — Basis of the System



ALUMINUM EDGE Vertical Edge for the Wall Track



PLIER HOLDER Pliers, Scissors



SCREWDRIVER HOOK



HAND TOOL HOOK

Hammers, Flashlights, Brushes



SINGLE HOOK Levels, Rules, Tape



PAPER ORGANIZER Wrapping Paper, Paper Towels



WRENCH HOOK Wrenches, Keys



SHELF BRACKET HOOK



UTILITY HOOK



Small (4.25" x 5.25" x 3") Medium (4.25 " x 7.25" x 3")

GARAGE ACCESSORIES





























COLOR OPTIONS

THERMALLY FUSED LAMINATES



PREMIUM COLORS

VIVA™ LAMINATES - The True Touch of Wood™















GROUP 5







VIVA™ is a premium laminate with a finish that is nearly indistinguishable from natural wood.

WOOD VENEERS & MDF









Wood Veneer Our wood veneers can be stained or painted to match any color.



MDF MDF is another option. Systems in this material can be painted any custom color.


MDF

STYLELITE® LAMINATES

Stylelite® is a premium two-sided laminate offered in high gloss or velvet finishes.

(Velvet is a texture similar to eggshell paint).







SPECIAL ORDER STYLELITE® COLORS (Extended lead time required).

Gloss





StyleLite® High Gloss laminate in Silver.

DRAWER & DOOR STYLES

STANDARD

PILLOW EDGE

BEVELED EDGE











5 PIECE LAMINATES









*** Lead times may vary by style. Ask your designer to check his Dealer Zone for lead times on all door and drawer fronts.

 * Also available in open frame for an additional charge.
 ** Representation only request a sample from your designer for accurate color and profile detail.

- White, Breakwater, River Rock, Summer Breeze, Vintage, White Chocolate & all VIVA™ colors
- White, Cocoa, Blackwood, Vintage, Cocoa Bean, Haze, Ginger Root, Autumn Leaves, Spring Blossom & White Chocolate

EASED EDGE





* UNITY





SOLID WOOD SERIES







The wood series is available pre-finished in white, cocoa, corretto cherry, ivory, moonlight, morning dew, rain cloud and shiraz cherry. They are also available unfinished.

Wood doors, drawer faces and mouldings feature the natural beauty of real woods. Part of the beauty comes from the irregularities in color and grain. Thus, variations among component parts are to be expected. Wood finishes are fragile and require the same care as any wood furniture.

OPTIONS

DRAWER & DOOR INSERTS

STANDARD GLASS

FROSTED GLASS

SMOKED GLASS

BRONZE GLASS



CLEAR LAMI - 1/4" thick glass



WHITE LAMI – 1/4" thick glass



GRAY LAMI - 1/4" thick glass



BRONZE LAMI – 1/4" thick glass

ENGLISH REEDED GLASS


RAIN GLASS

MIRRORS

BLACK MESH



REEDED – 5/32" thick clear glass with fluted texture



RAIN – 3/16" thick clear textured glass



MIRROR – All mirror doors include backer except for 5-piece laminate doors



MESH – Cloth for speakers and audio equipment

 $[\]hbox{* Only door and drawer front styles available in open frame can receive inserts.}$

DRAWERS



Drawer boxes are constructed with high quality Russian Baltic Birch, using dovetail joints for strength.

Drawer hardware is undermount, nearly invisible from the front or sides for a clean look, and includes soft close feature with hydraulic dampner allowing drawers to close smoothly and quietly. They have a 75 pound dynamic load rating and are easy to remove and re-install for cleaning.





RODS & FINISHES

Rods and accessories are offered in an array of finishes that complement any décor.

OPTIONS

Closet rods are available in both oval and round styles. The oval rod is offered in polished chrome or brushed chrome. Round rods are









available in polished chrome, brushed chrome, oil rubbed bronze, and matte gold finishes.

HARDWARE

Hardware choices include a selection of high quality handles, pulls, knobs and hooks for your closet or organization system. The hardware is available in several finishes to match your accessories and rods. Choose from polished chrome, brushed chrome or oil rubbed bronze. Select styles are also available in matte gold finish.





STANDARD POLISHED CHROME 1500 – 96 MM



CRESCENT POLISHED CHROME

1504 – 96 MM



BAR POLISHED CHROME 1568 – 96 MM



METRO POLISHED CHROME

1571 – 96 MM



EMERALD POLISHED CHROME

1574 – 128 MM



LARGE MIRRORED ACRYLIC PULL FOR GLASS DOORS **9757** – self stick



STANDARD BRUSHED CHROME

1501 – 96 MM



CRESCENT BRUSHED CHROME

1505 – 96 MM



BAR BRUSHED CHROME 1519 – 96 MM



METRO BRUSHED CHROME **1542** – 96 MM



EMERALD BRUSHED CHROME

1575 – 128 MM



ROUND MIRRORED ACRYLIC PULL FOR GLASS DOORS **9758** – self stick



STANDARD OIL RUBBED BRONZE

1512 – 96 MM



CRESCENT OIL RUBBED BRONZE

1513 – 96 MM



BAR OIL RUBBED BRONZE 1520 – 96 MM



METRO OIL RUBBED BRONZE 1570 – 96 MM



EMERALD OIL RUBBED BRONZE 1573 – 128 MM



SQUARE MIRRORED ACRYLIC PULL FOR GLASS DOORS **9759** – self stick

HARDWARE handles continued



HARDWARE knobs



MODERNE POLISHED CHROME KNOB

3258 – 16MM



SYNERGY POLISHED CHROME KNOB **3278** – 16MM



CONTEMPO ROUND POLISHED CHROME KNOB **3282**



CURVED ROUND POLISHED CHROME KNOB **3270**



ELITE POLISHED CHROME KNOB **3250**



EMERALD POLISHED CHROME KNOB
1577



MODERNE BRUSHED CHROME KNOB **3259** – 16MM



SYNERGY BRUSHED CHROME KNOB **3279** – 16MM



CONTEMPO ROUND BRUSHED CHROME KNOB 3283



CURVED ROUND BRUSHED CHROME KNOB **3271**



ELITE BRUSHED CHROME KNOB **3253**



EMERALD BRUSHED CHROME KNOB **1578**



MODERNE OIL RUBBED BRONZE KNOB

3260 – 16MM



SYNERGY OIL RUBBED BRONZE KNOB **3280** – 16MM



CONTEMPO ROUND OIL RUBBED BRONZE KNOB
3284



CURVED ROUND OIL RUBBED BRONZE KNOB
3272



ELITE OIL RUBBED BRONZE KNOB **3251**



EMERALD OIL RUBBED BRONZE KNOB
1576



MODERNE MATTE GOLD KNOB

3261 – 16MM



SYNERGY MATTE GOLD KNOB **3281** – 16MM



CONTEMPO ROUND MATTE GOLD KNOB **3285**



CURVED ROUND MATTE GOLD KNOB **3273**



ELITE MATTE GOLD KNOB **3252**

HARDWARE hooks

POLISHED
CHROME ELITE
COAT HOOK
1521

BRUSHED
CHROME ELITE
COAT HOOK
1552







POLISHED CHROME ELITE BELT HOOK 1522



POLISHED CHROME ELITE TIE HOOK 1525



POLISHED CHROME ELITE BROOM HOOK 1523





BRUSHED CHROME ELITE DOUBLE HOOK **1560**



BRUSHED CHROME ELITE BELT HOOK 1554



BRUSHED CHROME ELITE TIE HOOK 1558



BRUSHED CHROME ELITE BROOM HOOK 1556



OIL RUBBED BRONZE ELITE COAT HOOK 1553



OIL RUBBED BRONZE ELITE DOUBLE HOOK 1561



OIL RUBBED BRONZE ELITE BELT HOOK 1555



OIL RUBBED BRONZE ELITE TIE HOOK 1559



OIL RUBBED BRONZE ELITE BROOM HOOK 1557



MATTE GOLD ELITE COAT HOOK **3226**



MATTE GOLD ELITE DOUBLE HOOK **3227**



MATTE GOLD ELITE BELT HOOK 3225



MATTE GOLD ELITE TIE HOOK 3224



MATTE GOLD ELITE BROOM HOOK **3228**



HARDWARE hooks continued







LARGE POLISHED CHROME HOOK 1508







LARGE BRUSHED CHROME HOOK 1509







1594

1595



LARGE OIL RUBBED BRONZE HOOK 1510



1597

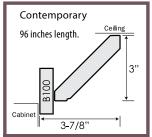
CAROUSEL POLISHED CHROME HOOK 1503



CAROUSEL BRUSHED CHROME HOOK 1502

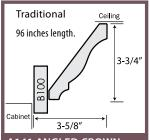


MDF MOULDINGS



CROWN

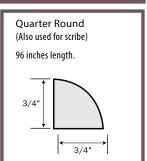
A140 ANGLED CROWN MOULDING



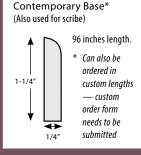
A141 ANGLED CROWN MOULDING



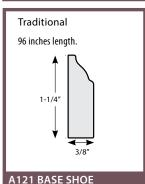
B100 FOR FASCIA (Use Alone or With Angled Crown)

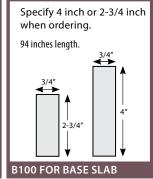



A104 BASE SHOE (Use for Both Base and Scribe)



A103 BASE SHOE
(Use for Both Base and Scribe)







FLUTES

The devil is in the details. Attention to the little things delivers a flawless storage system that will serve you with beauty and functionality for many years.

Moulding:

Every home is unique and contains imperfections that need to be addressed. We recommend applying base and crown moulding when walls, ceilings and floors might not be straight to eliminate gapping.





Fully Bored Versus Selective Drilling:

You have the option of ordering your system fully bored or drilled selectively. With fully bored panels, all shelves are adjustable. With selective drilling, there are fewer holes, but shelves are not easily movable.







623.986.0644 Schedule a Free Consultation



AustinMorganClosets.com